# **GOLETA WEST SANITARY DISTRICT**



## ADOPTED BUDGET

### FISCAL YEAR 2020-2021

Adopted by the Governing Board July 7, 2020

# TABLE OF CONTENTSFISCAL YEAR 2020–2021 BUDGET

Description	Page
Introduction	(1)
District Organization Chart	(2)
Budget Goals	(3)
Revenues Description	(3)
Fiscal Year 2020-2021 Total Revenues	(4)
Fiscal Year 2020-2021 Operating Revenues (O&M)	(4)
Fiscal Year 2020-2021 Non-Operating Revenues	(4)
Revenues Summary	(5)
District Operating & Reserve Funds	(6)
Transfers to Reserve Funds	(8)
Fund Activity	(9)
Chart - Projected Fund Balance - June 30, 2021	(10)
Fiscal Year 2020-2021 Total Expenditures	(11)
Fiscal Year 2020-2021 Wastewater O & M Expenditures	(12)
Wastewater Operations & Maintenance Expenditures Summary	(13)
Fiscal Year 2020-2021 Other Services Expenditures	(14)
Other Services Expenditures Summary	(15)
Capital Improvement Expenditures Description	(16)
Fiscal Year 2020-2021 Capital Improvement Expenditures	(17)
Capital Projects Summary	(18)
Appendix 'A'	(19)

#### **INTRODUCTION**

Goleta West Sanitary District's mission is to protect the environment and the public's health and safety while providing efficient, responsible service.

The Goleta West Sanitary District (GWSD) was first established in 1954 under the Sanitary District Act of 1923 as the Isla Vista Sanitary District to serve the community of Isla Vista and the Western Goleta Valley. In 1990, the name of the District was changed to Goleta West Sanitary District in an effort to more accurately describe the service area. GWSD currently serves a population of approximately 39,500.

GWSD provides wastewater collection, treatment and street sweeping for its constituents. The District owns 40.78% treatment capacity rights in the regional treatment plant at Goleta Sanitary District.

GWSD owns and operates two pump stations and approximately sixty-eight (68) miles of sewers.

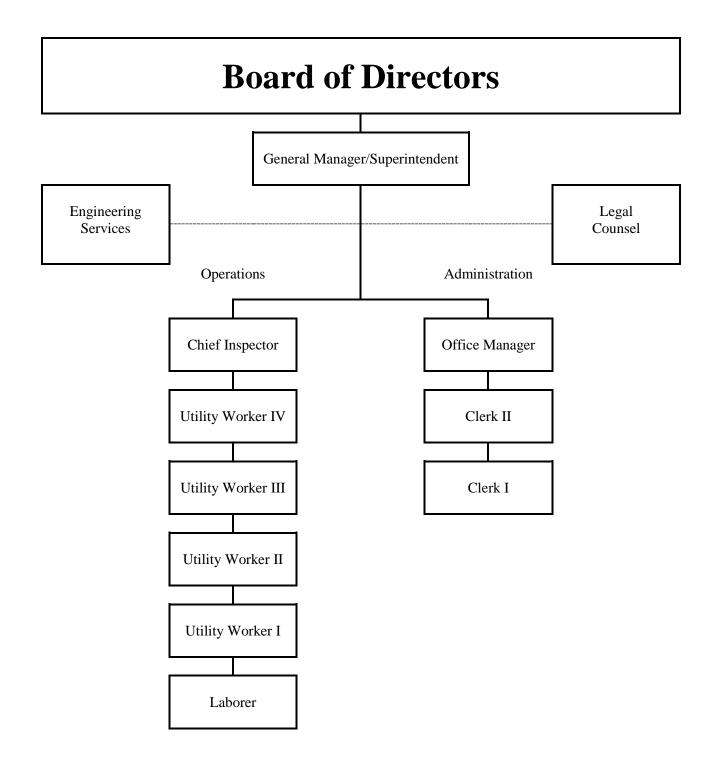
GWSD is governed by a five-member Board of Directors elected at-large from its service area and who serve for a four-year term. The Board conducts meetings on the first and third Tuesday of each odd month and on the first Tuesday of each even month in the District's Administrative Offices located in Parking Lot 32 on the UCSB Campus.

GWSD's fiscal year runs for a twelve (12) month period beginning July 1 through June 30 of the following year. The District's budget consists of three separate and distinct secondary expenditure accounts: (i) Wastewater Operation & Maintenance Expenditures, (ii) Other Services Expenditures, (iii) Capital Improvement Expenditures. A draft budget is prepared during the fourth quarter for adoption by the Board of Directors in June of the same year. Capital Improvement Projects are tracked as Construction in Progress (CIP) and paid for from a corresponding reserve fund.

GWSD currently employs seven (7) full time employees. The employees work in the following budgeted categories: Administration; Collection System; Pump Station and Other Services/Street Sweeping.

The District's Organization Chart is included on the following page.

## Goleta West Sanitary District Organization Chart



#### **BUDGET GOALS**

The primary goals of the District are the basis for establishing the annual operating and capital improvement budgets. The goals include:

- Professionally manage, operate and maintain all parts of the wastewater collection system in order to protect public health and the environment.
- Ensure that the system is operated in a manner that meets all regulatory requirements.
- Ensure that the system has adequate hydraulic capacity to convey peak flows for current users and into the future.
- Ensure that the District's street sweeping program operates efficiently and effectively.
- Strategically implement critical capital facility upgrades and improvements to ensure the system will perform well on a long term basis.
- Ensure that financial and capital planning prepares the District well for the future needs of the community.
- Employ a highly qualified, professional staff that will operate District facilities to the highest standards.

#### **REVENUES DESCRIPTION**

The District receives revenue from several sources. Operating revenues are comprised primarily of sewer service charges, permit fees, inspection fees, plan check fees, and interest earned from those sources. Property taxes fund the District's other services expenditures (including street sweeping) and Capital Improvement Program. Non-operating revenues are comprised primarily of property taxes, connection fees and interest earned from those sources.

The following spreadsheet outlines the District revenue sources to include: (i) total revenues, (ii) operating revenues and (iii) non-operating revenues.

#### FISCAL YEAR 2020-2021 TOTAL REVENUES

	Account	2018-2019 Actual	2019-2020 Budget	2019-2020 Projected Actual	2020-2021 Budget	% Change 19/20 Budget to 20/21 Budget
3010	Property Taxes	\$2,977,951	\$3,050,000	\$3,000,000	\$3,100,000	
3380	Interest Income	\$327,629	\$235,000	\$280,000	\$159,000	
3381	Unrealized Gain/Loss Investments	\$227,503	\$0	\$100,000	\$0	
3390	Homeowners Property Tax Relief	\$14,179	\$13,000	\$13,000	\$13,000	
3410	Miscellaneous Permits	\$37,250	\$37,000	\$34,000	\$37,000	
3420	Planning & Engineering-Plan Ck Fees	\$3,297	\$4,000	\$3,200	\$15,000	
3430	Insurance Refunds	\$0	\$0	\$0	\$0	
3440	Sanitation Serv./Sewer User Fees	\$4,314,212	\$4,350,000	\$4,320,000	\$4,300,000	
3450	Connection Fees	\$89,876	\$430,000	\$361,270	\$700,000	
3460	Inspection Fees	\$5,880	\$8,000	\$6,755	\$18,000	
3480	Other Services Income	\$180,857	\$210,000	\$266,413	\$250,000	
3500	Gain/Loss on Sale of Fixed Assets	\$0	\$3,000	\$0	\$0	
	Total Revenue	\$8,178,634	\$8,340,000	\$8,384,638	\$8,592,000	3%

Note: The Total Revenues table above is the total of the Operating Revenues and Non-Operating Revenues tables shown below.

#### FISCAL YEAR 2020-21 OPERATING REVENUES (O&M Unrestricted)

	Account	2018-2019 Actual	2019-2020 Budget	2019-2020 Projected Actual	2020-2021 Budget	% Change 19/20 Budget to 20/21 Budget
3380	Interest Income	\$114,998	\$82,485	\$89,000	\$55,809	
3410	Miscellaneous Permits	\$37,250	\$37,000	\$34,000	\$37,000	
3420	Planning & Engineering-Plan Ck Fees	\$3,297	\$4,000	\$3,200	\$15,000	
3430	Insurance Refunds	\$0	\$0	\$0	\$0	
3440	Sanitation Serv./Sewer User Fees	\$4,314,212	\$4,350,000	\$4,320,000	\$4,300,000	
3460	Inspection Fees	\$5,880	\$8,000	\$6,755	\$18,000	
3480	Other Services Income	\$180,857	\$210,000	\$266,413	\$250,000	
3500	Gain/Loss on Sale of Fixed Assets	\$0	\$3,000	\$0	\$0	
	Total Operating Revenues	\$4,656,494	\$4,694,485	\$4,719,368	\$4,675,809	0%

#### FISCAL YEAR 2020-21 NON-OPERATING REVENUES

	Account	2018-2019 Actual	2019-2020 Budget	2019-2020 Projected Actual	2020-2021 Budget	% Change 19/20 Budget to 20/21 Budget
3010	Property Taxes	\$2,977,951	\$3,050,000	\$3,000,000	\$3,100,000	
3380	Interest Income	\$212,631	\$152,515	\$191,000	\$103,191	
3381	Unrealized Gain/Loss Investments	\$227,503	\$0	\$100,000	\$0	
3390	Homeowners Property Tax Relief	\$14,179	\$13,000	\$13,000	\$13,000	
3450	Connection Fees	\$89,876	\$430,000	\$361,270	\$700,000	
	Total Non-Operating Revenues	\$3,522,140	\$3,645,515	\$3,665,270	\$3,916,191	7%

#### **REVENUES SUMMARY**

2019-2020 projected actual column on the preceding spreadsheet represents the projected revenues through June 30, 2020. The last column is a comparison of the 2019-2020 budget and the 2020-2021 budget.

Overall revenues are projected to increase as compared to prior year. Total revenues are projected to increase by 3% as compared to the 2019-2020 fiscal year budget. Operating revenues are expected to decrease just slightly as compared to prior year budget and non-operating revenues are expected to increase 7% as compared to prior year budget primarily due to a projected increase in connection fee revenue as compared to the prior year estimate.

Major components of total revenues and/or significant changes in total revenues consist primarily of the following:

- The County of Santa Barbara has provided the District with the estimated property tax revenue for 2020-2021 fiscal year.
- Interest Income is earned on all District funds, which are included in the District's investment portfolio. The 2020-2021 budget amount is based on an estimate from the District's investment managers. The projected decrease is a result of predicted market conditions and current reserve balances.
- Unrealized Gain/Loss Investments represent the unrealized short term investment earnings or losses in the District's portfolio or, the increased/decreased market value of a security that is still being held compared with its original cost. Revenues are not budgeted for this item as it is difficult to estimate.
- Miscellaneous Permits includes fees for connection permits and permits to industries for the Industrial Waste Pretreatment Program.
- Sanitation Service/Sewer User Fees are collected for the District by the County of Santa Barbara as reported on the tax rolls. Residential users are charged a flat fee per year for a single family dwelling. Commercial users are charged according to prior year's water usage and the type of wastewater discharged. Sewer User Fees are expected to be similar to prior year.
- Connection Fees includes revenues from the proposed Cortona Apartments development.
- Other Services income is primarily the Capital Fund Charge for UCSB properties.

#### **DISTRICT OPERATING & RESERVE FUNDS**

District revenues are deposited into District Operating and Reserve funds. The funds are sources for District expenditures including capital improvement projects. In fiscal year 2011-12 the Governing Board revised the District's reserve fund policy in District Resolution No. 12-732. The objective of maintaining these funds is to take a fiscally responsible approach to ensuring that funds are available to meet the District's long term needs and goals. Certain reserve funds are mandated by law or legal requirement; other funds are dedicated by the Board of Directors. The following is a description of each of the District's funds.

#### UNRESTRICTED FUNDS

#### 4900 Running Expense Fund

The Running Expense fund receives monies from all unrestricted revenue streams. Operation & Maintenance expenses are paid directly from this fund.

#### 4930 Operations Reserve Fund

The Operations Reserve fund is used to meet ongoing cash flow requirements as well as unanticipated increases in operating costs. This fund shall also be used to ensure sufficient funding for District purposes in the event of an unanticipated increase in operations costs, such as those caused by large unexpected fluctuations in energy costs, or reduction in wastewater revenues. Unrestricted reserve funds may be used for any proper District purpose. The Operations Reserve Fund shall be funded by income from sources other than property tax. Target for this fund is to maintain a minimum balance of one-hundred percent (100%) of annual wastewater O & M costs (\$3,919,506) projected actual for FY 2019-20).

#### **RESTRICTED RESERVE FUNDS**

#### 4932 Collection System/Plant Upgrade Reserve Fund

The Collection System/Plant Upgrade Reserve fund is an encumbered reserve fund for capital costs related to increasing system capacity or capital improvements. This fund may be used to finance the expansion or upgrade of existing facilities that will benefit customers that have paid fees to the fund. Pursuant to Government Code §66000 *et seq.*, the fees generated for this fund are accounted for separately and are used only for the specific purposes authorized by law. This fund is funded by capacity charges, developer fees and interest earned thereon.

#### 4935 Capital and Treatment Plant Upgrade Reserve Fund

The Capital and Treatment Plant Upgrade Reserve fund may be used to replace, upgrade and improve the existing system. This fund is designated for ongoing needs for financing capital projects and the replacement or upgrade of the existing treatment plant facilities. Property taxes shall fund this reserve. The 2012 Reserve Policy Update Report from Raftelis Financial Consultants provides target reserve levels for the District's capital upgrade funds.

#### **DEDICATED RESERVE FUNDS**

#### 4910 Property Tax Reserve Fund

The Property Tax Reserve fund is used to fund the other services budget including street sweeping operations and to replenish the capital upgrades and replacement reserve funds. Monies posted to this fund are the sum of all property tax revenues collected during the current fiscal year and any accrued interest.

#### 4960 Equipment/Vehicle Replacement Reserve Fund

The Equipment/Vehicle Replacement Reserve fund is dedicated for replacement of District sewer cleaning equipment, street sweeping equipment and other vehicles at the end of their life cycles.

#### 4965 Building Replacement Reserve Fund

The Building Replacement Reserve fund is dedicated for the upgrade of the buildings at the District headquarters.

#### TRANSFERS TO RESERVE FUNDS

Fund	Description	2018-2019 Actual	2019-2020 Budget	2019-2020 Projected Actual	2020-2021 Budget	Foot Note
4930	Operating Reserve Fund	\$200,000	\$200,000	\$200,000	\$200,000	1
4932	Capacity Fees for Collection System/Plant Reserve	\$89,876	\$430,000	\$375,000	\$700,000	2
4935	Capital and Treatment Plant Upgrade Reserve	\$2,000,000	\$2,000,000	\$2,000,000	\$1,500,000	3
4960	Equipment/Vehicle Replacement Reserve	\$100,000	\$100,000	\$100,000	\$100,000	4
4965	Building Replacement Reserve	\$600,000	\$1,000,000	\$1,000,000	\$1,000,000	5
	Total Transfers to Reserve Funds	\$2,989,876	\$3,730,000	\$3,675,000	\$3,500,000	

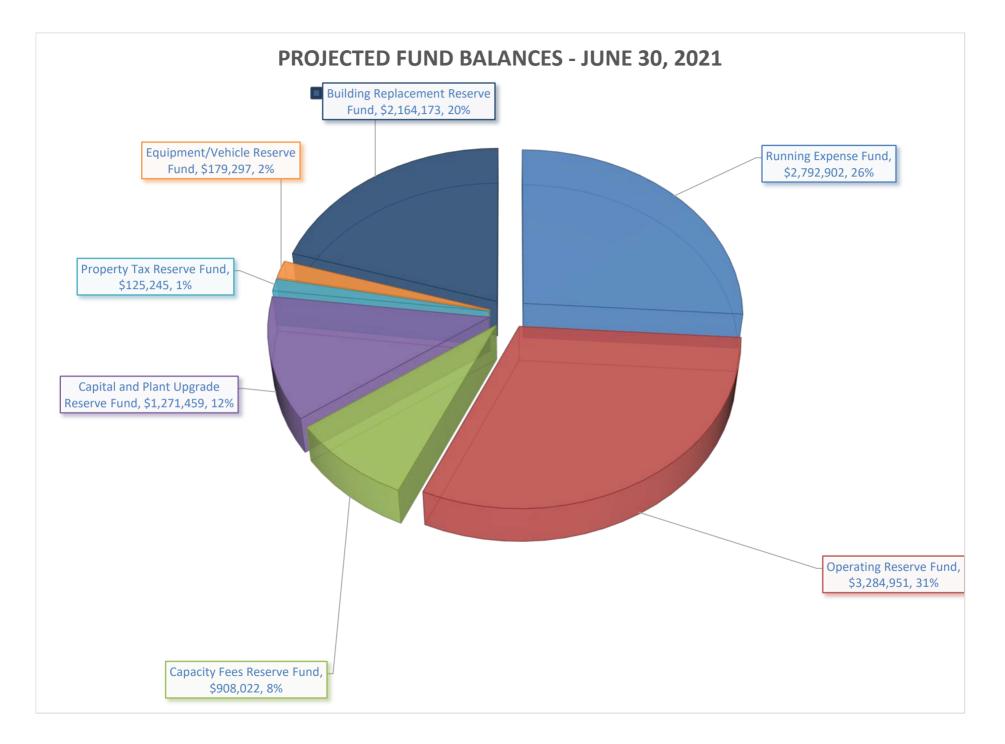
Foot

Note

- 1 Funds to meet cash flow requirements and unanticipated increases in O&M costs (transfer from Fund 4900)
- 2 By law Connection Fees are deposited into this reserve fund.
- 3 To fund capital projects and replace or upgrade treatment facilities
- 4 Accumulate annually to replace District sewer cleaning and street sweeping equipment and other vehicles
- 5 Accumulate annually to replace or upgrade District buildings

Fund & Description	Estimated Fund Acct	Estimated Revenue/Transfers		Estimated Expenditures/T	ransfers	Estimated Fund Acct
	Balance 6/30/2020	FY 2020-2	2021	FY 2020-2021		Balance 6/30/2021
Unreserved Funds						
4900 Running Expense	\$2,600,000	Revenue & Interest	\$4,649,795	Wastewater O&M Expenses and transfer to Fund 4930	\$4,456,892	\$2,792,902
4930 Operating Reserve	\$3,050,000	Transfer from Fund 4900 & Interest	\$234,951	None	\$0	\$3,284,951
Restricted Funds						
4932 Capacity Fees for Collection System/Plant Reserve	\$700,000	Connection Fees & Interest	\$708,022	Closeout of Phelps Road Project (\$500K)	\$500,000	\$908,022
4935 Capital and Treatment Plant Upgrade Reserve	\$1,000,000	Transfer from Fund 4910 & Interest	\$1,511,459	GSD Capital (\$740K), Flow and I&I Study (\$500K)	\$1,240,000	\$1,271,459
<u>Dedicated Funds</u> 4910 Property Taxes	\$550,000	Revenue & Interest	\$3,119,303	Other Services Budget, Routine Collection & PS Capital (\$135K) Transfer - Fund 4935 (\$1.5Mil) Transfer - Fund 4960 (\$100K) Transfer - Fund 4965 (\$1Mil)	\$3,544,058	\$125,245
4960 Equipment/Vehicle Replacement Reserve	\$375,000	Trans from Fund 4910 & Interest	\$104,297	New Sweeper (\$300K)	\$300,000	\$179,297
4965 Building Replacement Reserve	\$5,600,000	Trans from Fund 4910 & Interest	\$1,064,173	Facilities Upgrades - Ops Bldg & Garage Construction, Admin bldg design/permitting	\$4,500,000	\$2,164,173
Totals	\$13,875,000		\$11,392,000		\$14,540,950	\$10,726,050

#### FUND ACTIVITY



#### FISCAL YEAR 2020-21 TOTAL EXPENDITURES

	Description	2018-2019 Actual	2019-2020 Budget	2019-2020 Projected Actual	2020-2021 Budget	% Change 19/20 Budget to 20/21 Budget
	Personnel Expenses					
6000	Salaries	\$732,325	\$767,000	\$777,000	\$813,000	
6010	Stand-By Pay	\$38,170	\$40,000	\$40,500	\$42,000	
6020	Overtime	\$15,419	\$17,350	\$15,688	\$17,875	
6030	Retirement	\$125,715	\$165,000	\$177,300	\$187,250	
6040	Deferred Comp	\$9,600	\$10,800	\$10,800	\$12,000	
6050	FICA	\$44,602	\$51,110	\$51,658	\$54,118	
6060	Medicare	\$11,285	\$11,953	\$12,081	\$12,657	
6070	Health Insurance	\$116,372	\$122,500	\$142,000	\$144,500	
6080	Life/Dental & Long Term Disability	\$19,455	\$21,300	\$19,800	\$20,250	
6090	SDI	\$1,263	\$0	\$0	\$0	
6100	SUI	\$843	\$1,100	\$2,950	\$3,000	
6110	Workers Comp	\$15,264	\$19,025	\$31,164	\$31,950	
	Subtotal Personnel Expenses	\$1,130,313	\$1,227,138	\$1,280,941	\$1,338,600	9%
	Operating Expenses					
7090	Insurance	\$59,944	\$63,250	\$59,513	\$62,500	
7120	Vehicles R&M	\$43,711	\$55,800	\$51,338	\$54,000	
7121	Repairs & Maint	\$71,507	\$85,700	\$58,098	\$80,700	
7122	Operating Supplies	\$1,537	\$1,500	\$389	\$1,500	
7200	Prof Svcs Accounting/Auditing	\$42,205	\$49,500	\$30,800	\$45,500	
7210	Prof Svcs Legal Fees	\$96,187	\$125,000	\$85,000	\$113,000	
7220	Prof Svcs Engineering	\$0	\$0	\$0	\$20,000	
7230	Prof Svcs Computer	\$23,172	\$30,000	\$25,500	\$30,000	
7235	Prof Svcs Financial	\$32,643	\$45,000	\$39,100	\$45,000	
7240	Prof Svcs Other	\$28,411	\$60,000	\$28,500	\$57,000	
7300	Contractual Services	\$172,476	\$242,000	\$169,000	\$218,000	
7383	Permits/Licences/Fees	\$4,664	\$11,100	\$9,155	\$13,500	
7450	Office Supplies	\$4,034	\$2,500	\$4,000	\$4,000	
7460	Printing	\$257	\$1,800	\$991	\$1,800	
7470	Publications/Legal Notices	\$301	\$1,500	\$1,500	\$1,500	
7480	Postage	\$376	\$1,500	\$425	\$1,500	
7490	Memberships	\$19,829	\$20,400	\$19,400	\$21,300	
7500	Miscellaneous	\$1,554	\$200,000	\$21,310	\$200,000	
7540	Rents/Leases	\$0	\$600	\$0	\$600	
7653	Trainings/Meetings/Materials/Safety	\$20,804	\$25,000	\$22,038	\$23,000	
7660	Travel	\$6,317	\$10,750	\$3,383	\$10,750	
7731	Gasoline/Oil/Fuel	\$25,058	\$27,700	\$22,900	\$26,200	
7760	Utilities	\$104,890	\$108,700	\$94,000	\$103,400	
7800	Election Expense	\$0	\$0	\$0	\$40,000	
7860	Contribution to Other Agencies	\$13,587	\$15,000	\$10,000	\$14,000	
7900	GSD/Treatment	\$2,047,469	\$2,300,000	\$2,220,000	\$2,360,000	
7910	GSD/Outfall	\$0	\$0	\$0	\$0	
7920	GSD/Administrative Fee	\$122,848	\$138,000	\$132,000	\$141,600	
7930	County Administrative Fee Subtotal Operating Expenses	\$34,538 <b>\$2,943,781</b>	\$36,000 <b>\$3,658,300</b>	\$34,026 <b>\$3,108,340</b>	\$37,000 <b>\$3,727,350</b>	2%
		Ψ <u>2</u> ,546,761	40,000,000	40,100,040	<i>40,121,000</i>	270
	Capital Outlay					
	General Equipment/Capital	\$142,864	\$226,000	\$201,390	\$435,000	
	GSD - Capacity Rights	\$480,036	\$675,000	\$375,000	\$740,000	
	Construction in Progress/Capital	\$431,512	\$13,000,000	\$8,575,000	\$5,500,000	
	Subtotal Capital Outlay	\$1,054,412	\$13,901,000	\$9,151,390	\$6,675,000	-52%
Total	Operating & Non-Operating Expenses	\$5,128,506	\$18,786,438	\$13,540,671	\$11,740,950	-38%

#### FISCAL YEAR 2020-21 TOTAL WASTEWATER OPERATIONS & MAINTENANCE EXPENDITURES

Code	Description	2018-2019 Actual	2019-2020 Budget	2019-2020 Projected Actual	2020-2021 Budget	% Change 19/20 Budget to 20/21 Budget
	Personnel Expenses					
6000	Salaries	\$614,762	\$640,000	\$651,000	\$677,000	
6010	Stand-By Pay	\$38,170	\$40,000	\$40,500	\$42,000	
6020	Overtime	\$15,419	\$17,000	\$15,688	\$17,500	
6030	Retirement	\$120,426	\$158,500	\$171,000	\$180,750	
6040	Deferred Comp	\$9,600	\$10,800	\$10,800	\$12,000	
6050	FICA	\$37,766	\$43,214	\$43,846	\$45,663	
6060	Medicare	\$9,606	\$10,107	\$10,254	\$10,679	
6070	Health Insurance	\$106,330	\$111,500	\$130,500	\$133,000	
6080	Life/Dental & Long Term Disability	\$17,723	\$19,400	\$17,900	\$18,350	
6090	SDI	\$1,061	\$0	\$0	\$0	
6100	SUI	\$843	\$1,100	\$2,950	\$3,000	
6110	Workers Comp	\$13,738	\$17,025	\$28,048	\$28,750	
	Subtotal Personnel Expenses	\$985,444	\$1,068,646	\$1,122,486	\$1,168,692	9%
	Operating Expenses					
7090	Insurance	\$54,283	\$56,750	\$54,010	\$56,500	
7120	Vehicles R&M	\$11,221	\$25,800	\$19,338	\$24,000	
7121	Repairs & Maint	\$71,507	\$85,700	\$58,098	\$80,700	
7122	Operating Supplies	\$1,537	\$1,500	\$389	\$1,500	
7200	Prof Svcs Accounting/Auditing	\$36,630	\$43,000	\$26,000	\$39,000	
7210	Prof Svcs Legal Fees	\$72,413	\$50,000	\$41,000	\$48,000	
7220	Prof Svcs Engineering	\$0	\$00,000 \$0	\$0	\$20,000	
7230	Prof Svcs Computer	\$23,172	\$30,000	\$25,500	\$30,000	
7235	Prof Svcs Financial	\$31,616	\$35,000 \$35,000	\$34,000	\$35,000	
7240	Prof Svcs Other	\$13,965	\$25,000	\$12,500	\$22,000	
7300	Contractual Services	\$55,780	\$92,000	\$39,000	\$73,000	
7383	Permits/Licences/Fees	\$4,664	\$10,500	\$8,420	\$10,500	
7450	Office Supplies	\$4,034	\$2,500	\$4,000	\$4,000	
7460	Printing	\$257	\$1,800	\$991	\$1,800	
7470	Publications/Legal Notices	\$301	\$1,500	\$1,500	\$1,500	
7480	Postage	\$376	\$1,500	\$425	\$1,500	
7490	Memberships	\$19,551	\$19,400	\$19,200	\$20,400	
7500	Miscellaneous	\$0	\$0	\$149	\$0	
7540	Rents/Leases	\$0	\$600	\$0	\$600	
7653	Trainings/Meetings/Materials/Safety	\$20,489	\$24,000	\$20,830	\$22,000	
7660	Travel	\$6,317	\$24,000 \$10,000	\$3,050	\$10,000	
7731	Gasoline/Oil/Fuel	\$14,024	\$15,700	\$12,900	\$14,200	
7760	Utilities	\$71,287	\$75,700	\$62,000	\$70,400	
7800	Election Expense	\$0	\$0	¢02,000 \$0	\$0	
7860	Contribution to Other Agencies	\$0	\$0	\$0	\$0	
7900	GSD/Treatment	\$2,047,469	\$2,300,000	\$2,220,000	\$2,360,000	
7910	GSD/Outfall	\$0	\$0	\$0	\$0	
7920	GSD/Administrative Fee	\$122,848	\$138,000	\$132,000	\$141,600	
7930	County Administrative Fee	\$0 \$0	\$0	\$0	\$0	
	Subtotal Operating Expenses	\$2,683,741	\$3,045,950	\$2,795,300	\$3,088,200	1%
Total (	Operating and Personnel Expenses	\$3,669,185	\$4,114,596	\$3,917,786	\$4,256,892	3%

Appendix 'A' includes separate spreadsheets for the four (4) service categories, which comprise the Wastewater O&M Budget.

#### WASTEWATER OPERATIONS & MAINTENANCE EXPENDITURES SUMMARY

Overall wastewater operating and personnel expenses are projected to increase by 3% as compared to 2019-2020 fiscal year budget. This is primarily due to increased personnel expenses. The following describes significant operating and maintenance expenses as well as any significant changes as compared to the prior year budget:

- Personnel expenses include all District wastewater operations labor costs. The 2020 2021 budget projects a 9% increase in total personnel costs as compared to prior year budget. This is due to increases in salaries, CalPERS retirement costs (unfunded liability payment increase), and health insurance.
- Insurance costs include both primary and property insurance. The projected estimate is provided by the District's pooled insurance program.
- Vehicles Repair & Maintenance. This line item includes repair and maintenance to all District wastewater related vehicles.
- Repairs & Maintenance includes costs associated with the routine maintenance in the District's wastewater operations such as manhole rings and covers, manhole raising, certain small pipeline and manhole repairs, easement maintenance, pump station maintenance, equipment/parts etc.
- Professional Services Accounting /Auditing includes the annual audit.
- Professional Services Engineering includes hiring an engineer to update the District's Standard Specifications for Sewer Construction.
- Professional Services Financial includes financial consulting, investment management and other banking services.
- Professional Services Other includes public relations activities and consulting.
- Contractual Services includes emergency generator service contract, pest control services, uniforms, alarm service, computer services, underground service alert and non-industrial sampling.
- Memberships are fees paid to organizations in which the District belongs such as: California Association of Sanitation Agencies, California Special District Association, California Water Environment Association, CALAFCO etc.
- GSD/Treatment consists of treatment services provided by Goleta Sanitary District (GSD).
- GSD/Administrative Fee includes the 6% administrative charge required per the District's agreement with GSD.

#### FISCAL YEAR 2020-21 OTHER SERVICES EXPENDITURES

Code	Description	2018-2019 Actual	2019-2020 Budget	2019-2020 Projected Actual	2020-2021 Budget	% Change 19/20 Budget to 20/21 Budget
44	Other Services	Actual	Buuget	FIOJECIEU ACIUAI	Buuget	Budget to 20/21 Budget
	Personnel Expenses					
6000	Salaries	\$117,563	\$127,000	\$126,000	\$136,000	
6010	Stand-By Pay	\$0	\$0	\$0	\$0	
6020	Overtime	\$0	\$350	\$0	\$375	
6030	Retirement	\$5,289	\$6,500	\$6,300	\$6,500	
6040	Deferred Comp	\$0	\$0	\$0	\$0	
6050	FICA	\$6,836	\$7,896	\$7,812	\$8,455	
6060	Medicare	\$1,679	\$1,847	\$1,827	\$1,977	
6070	Health Insurance	\$10,042	\$11,000	\$11,500	\$11,500	
6080	Life/Dental & Long Term Disability	\$1,732	\$1,900	\$1,900	\$1,900	
6090	SDI	\$202	\$0	\$0	\$0	
6100	SUI	\$0	\$0	\$0	\$0	
6110	Workers Comp	\$1,526	\$2,000	\$3,116	\$3,200	
	Subtotal Personnel Expenses	\$144,869	\$158,492	\$158,455	\$169,908	7%
	Operating Expenses					
7090	Insurance	\$5,661	\$6,500	\$5,503	\$6,000	
7120	Vehicles R&M	\$32,490	\$30,000	\$32,000	\$30,000	
7121	Repairs & Maint	\$0	\$0	\$0	\$0	
7122	Operating Supplies	\$0	\$0	\$0	\$0	
7200	Prof Svcs Accounting/Auditing	\$5,575	\$6,500	\$4,800	\$6,500	
7210	Prof Svcs Legal Fees	\$23,774	\$75,000	\$44,000	\$65,000	
7220	Prof Svcs Engineering	\$0	\$0	\$0	\$0	
7230	Prof Svcs Computer	\$0	\$0	\$0	\$0	
7235	Prof Svcs Financial	\$1,027	\$10,000	\$5,100	\$10,000	
7240	Prof Svcs Other	\$14,446	\$35,000	\$16,000	\$35,000	
7300	Contractual Svcs	\$116,696	\$150,000	\$130,000	\$145,000	
7383	Permits/Licences/Fees	\$0	\$600	\$735	\$3,000	
7450	Office Supplies	\$0	\$0	\$0	\$0	
7460	Printing	\$0	\$0	\$0	\$0	
7470	Publications/Legal Notices	\$0	\$0	\$0	\$0	
7480	Postage	\$0	\$0	\$0	\$0	
7490	Memberships	\$278	\$1,000	\$200	\$900	
7500	Miscellaneous	\$1,554	\$200,000	\$21,161	\$200,000	
7540	Rents/Leases	\$0	\$0	\$0	\$0	
7653	Trainings/Meetings/Materials/Safety	\$315	\$1,000	\$1,208	\$1,000	
7660	Travel	\$0	\$750	\$333	\$750	
7731	Gasoline/Oil/Fuel	\$11,034	\$12,000	\$10,000	\$12,000	
7760	Utilities	\$33,603	\$33,000	\$32,000	\$33,000	
7800	Election Expense	\$0	\$0	\$0	\$40,000	
7860	Contribution to Other Agencies	\$13,587	\$15,000	\$10,000	\$14,000	
7900	GSD/Treatment	\$0	\$0	\$0	\$0	
7910	GSD/Outfall	\$0	\$0	\$0	\$0	
7920	GSD/Administrative Fee	\$0	\$0	\$0	\$0	
7930	County Administrative Fee	\$34,538	\$36,000	\$34,026	\$37,000	
	Subtotal Operating Expenses	\$294,578	\$612,350	\$347,066	\$639,150	4%
Total (	Operating and Personnel Expenses	\$439,447	\$770,842	\$505,521	\$809,058	5%
		,	,	·····	,	• / •

#### **OTHER SERVICES EXPENDITURES SUMMARY**

Total Other Services operating and personnel expenses are projected to increase by 5% as compared to prior year budget primarily due to an election for the District Board of Directors being budgeted for this fiscal year.

Following are descriptions of significant other services operation and maintenance expenses.

- Personnel expenses include all District street sweeping operation and maintenance labor costs and a portion of Board salaries and Administration staff time.
- Vehicles R&M includes all street sweeper repair and maintenance.
- Professional Services Legal Fees include legal fees related to both property tax and legislative or governance issues.
- Professional Services Other includes public relations activities and consulting.
- Contractual Services includes proportionate share of uniforms and ADP payroll services and the Adopt-a-Block program and Mutt Mitt agreement with the Isla Vista Recreation and Park District.
- Miscellaneous line item expenses are monies set aside for potential funding of environmental projects.
- Utilities primarily consist of charges associated with hauling sweeping debris.
- Election Expense an election is scheduled for two Director's seats this fiscal year.
- Contribution to Other Agencies includes the District's share of the LAFCO budget, Green Business Program, Integrated Regional Water Management Plan etc.
- County Administrative Fee is the fee charged by the County of Santa Barbara for the collection and distribution of the District's property tax revenues.

#### CAPITAL IMPROVEMENT EXPENDITURES

The District's Capital Improvement Expenditures are required for upgrading and replacement of District facilities and equipment. The Capital Expenditures also account for the District's pro-rated share of upgrades and replacement of treatment facilities and equipment at the Goleta Sanitary District with whom the District contracts for treatment services.

In April 2011 the District with the assistance of Consultants, prepared an update to the District's Capital Improvement Plan (CIP). The CIP outlines the capital facility needs of the District and helps to carry out the goal of operating and maintaining its facilities in a cost effective manner over the long term. This program is intended to be flexible and reviewed regularly.

Capital Improvement Expenditures are typically funded from restricted or designated reserve funds earmarked for specific purposes. The Capital Improvement Expenditures are depicted on the following page broken down on a spreadsheet by service category. In addition, there is a brief description of each specific proposed capital expenditure on succeeding pages.

#### FISCAL YEAR 2020-21 TOTAL CAPITAL IMPROVEMENT EXPENDITURES

Description	2018-2019 Actual	2019-2020 Budget	2019-2020 Projected Actual	2020-2021 Budget	% Change 19/20 Budget to 20/21 Budget
General Equipment/Capital	\$142,864	\$226,000	\$201,390	\$435,000	
GSD - Capacity Rights	\$480,036	\$675,000	\$375,000	\$740,000	
Construction in Progress/Capital	\$431,512	\$13,000,000	\$8,575,000	\$5,500,000	
Total Capital Outlay	\$1,054,412	\$13,901,000	\$9,151,390	\$6,675,000	-52%

#### FISCAL YEAR 2020-21 CAPITAL IMPROVEMENT EXPENDITURES BY SERVICE CATEGORY

		Fiscal Yea	ar 2020-21 Cap	pital - Pump Station		
41	Description Pump Station	2018-2019 Actual	2019-2020 Budget	2019-2020 Projected Actual	2020-2021 Budget	% Change 19/20 Budget to 20/21 Budget
	General Equipment/Capital Construction in Progress/Capital	\$57,276 \$48,827	\$60,000 \$4,500,000	\$39,200 \$175,000	\$60,000 \$4,500,000	
	Subtotal Pump Station Capital	\$106,103	\$4,560,000	\$214,200	\$4,560,000	0%
42	Collection System	Fiscal Year 2	2020-21 Capita	al - Collection System		
	General Equipment/Capital Construction in Progress/Capital	\$76,754 \$382,685	\$155,000 \$8,500,000	\$159,000 \$8,400,000	\$75,000 \$1,000,000	000/
	Subtotal Collection System Capital	\$459,439	\$8,655,000	\$8,559,000	\$1,075,000	-88%
44	Other Services	Fiscal Yea	r 2020-21 Cap	ital - Other Services		
	General Equipment/Capital	\$0	\$0	\$0	\$300,000	
	Construction in Progress/Capital Subtotal Street Sweeping Capital	\$0 <b>\$0</b>	\$0 <b>\$0</b>	\$0 <b>\$0</b>	\$0 <b>\$300,000</b>	0%
			- 2020 24 Com	ital Administration		
45	Administration	FISCAI Yea	r 2020-21 Cap	ital - Administration		
	General Equipment/Capital Construction in Progress/Capital	\$8,834 \$0	\$11,000 \$0	\$3,190 \$0	\$0 \$0	
	Subtotal Administration Capital	\$8,834	\$11,000	\$3,190	\$0	-100%
		Fiscal Y	ear 2020-21 C	apital - Treatment		
46	Treatment					
	General Equipment/Capital GSD - Capacity Rights Construction in Progress/Capital	\$0 \$480,036 \$0	\$0 \$675,000 \$0	\$0 \$375,000 \$0	\$0 \$740,000 \$0	
	Subtotal Treatment Capital	\$480,036	\$675,000	\$0 \$375,000	\$740,000	10%

#### CAPITAL PROJECTS SUMMARY

Fiscal year 2020-2021 Total Capital Improvement Expenditures are projected to decrease by 52% as compared to prior year budget. This is due to the large Phelps Road project being completed in June 2020.

The Pump Station General Equipment/Capital category includes an allocation for routine capital costs to the pump stations (\$60,000). The Construction in Progress/Capital category includes monies for continued work on the District headquarters upgrade including construction on the pump station #2 remodel and garage remodel and continuing design and permitting for the proposed new administration building (\$4,500,000).

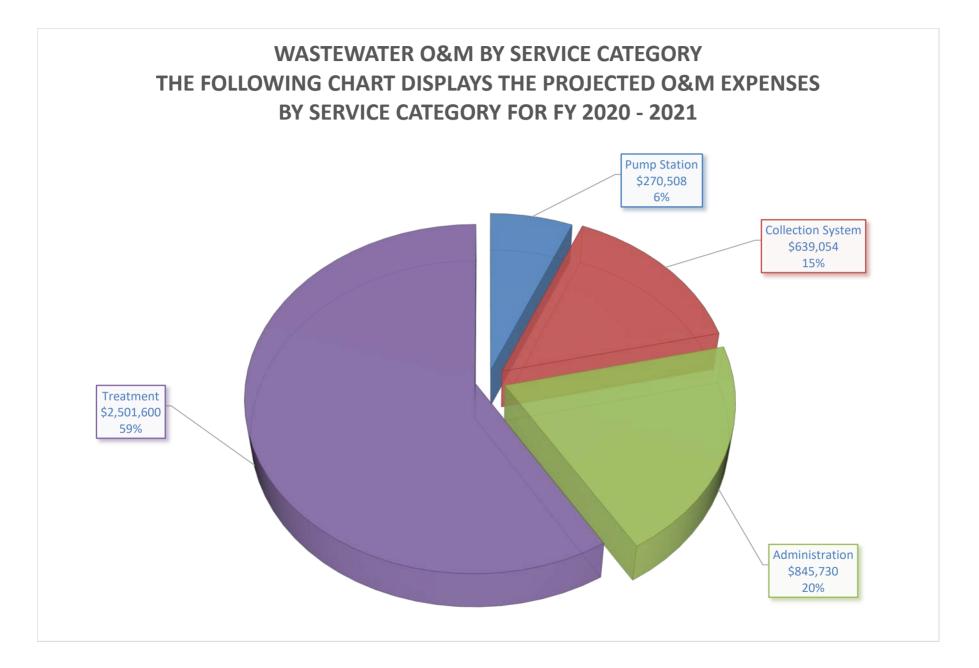
The Collection System General Equipment/Capital category includes an allocation for routine capital improvements and equipment (\$75,000). The Construction in Progress/Capital category includes costs associated with closeout of the Phelps Road Project (\$500,000) and a flow monitoring/infiltration and inflow study (\$500,000).

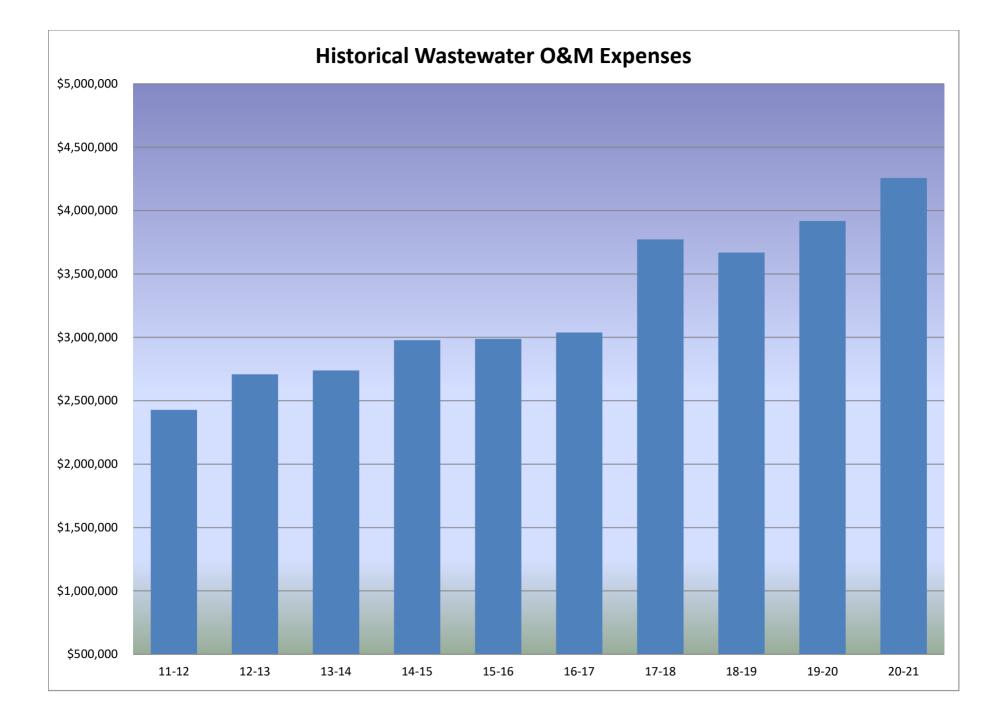
The Other Services category includes an allocation for the purchase of a new street sweeper (\$300,000).

The Treatment category GSD-Capacity Rights include GWSD's share of Goleta Sanitary District plant capital improvement costs, (\$740,000). These estimated costs are based on information provided by GSD.

#### APPENDIX 'A'

- 1. Chart Wastewater O&M by Service Category
- 2. Chart Historical Wastewater O&M Expenses
- 3. Fiscal Year 2020-2021 Wastewater O&M Pump Station
- 4. Fiscal Year 2020-2021 Wastewater O&M Collection System
- 5. Fiscal Year 2020-2021 Wastewater O&M Administration
- 6. Fiscal Year 2020-2021 Wastewater O&M Treatment





#### FISCAL YEAR 2020-21 WASTEWATER O&M - PUMP STATION

<b>41</b> <ul> <li>6000</li> <li>6010</li> <li>6020</li> <li>6030</li> <li>6040</li> <li>6050</li> <li>6060</li> <li>6070</li> <li>6080</li> <li>6090</li> <li>6100</li> <li>6110</li> </ul>	Description PUMP STATION Personnel Expenses Salaries Stand-By Pay Overtime Retirement Deferred Comp FICA Medicare Health Insurance Life/Dental & Long Term Disability SDI SUI Workers Comp Subtotal Personnel Expenses Operating Expenses	Actual \$46,331 \$38,170 \$15,357 \$0 \$0 \$5,501 \$1,305 \$0 \$1,305 \$0 \$0 \$145 \$4 \$3,816 <b>\$110,629</b>	Budget \$53,000 \$40,000 \$15,000 \$0 \$6,696 \$1,566 \$0 \$0 \$0 \$0 \$0 \$0 \$0 \$4,725 \$120,987	Projected Actual \$40,000 \$40,500 \$15,200 \$0 \$5,933 \$1,388 \$0 \$0 \$0 \$0 \$0 \$0 \$0 \$0 \$1,7,791 \$110,812	Budget \$50,000 \$42,000 \$15,300 \$0 \$6,653 \$1,556 \$0 \$0 \$0 \$0 \$0 \$0 \$0 \$8,000	Budget to 20/21 Budget
6000 6010 6020 6030 6040 6050 6060 6070 6080 6090 6100 6110	Personnel Expenses Salaries Stand-By Pay Overtime Retirement Deferred Comp FICA Medicare Health Insurance Life/Dental & Long Term Disability SDI SUI Workers Comp Subtotal Personnel Expenses Operating Expenses	\$38,170 \$15,357 \$0 \$0 \$5,501 \$1,305 \$0 \$0 \$0 \$145 \$4 \$3,816	\$40,000 \$15,000 \$0 \$6,696 \$1,566 \$0 \$0 \$0 \$0 \$0 \$0 \$0 \$0 \$0 \$0 \$0 \$0	\$40,500 \$15,200 \$0 \$5,933 \$1,388 \$0 \$0 \$0 \$0 \$0 \$0 \$0 \$0 \$7,791	\$42,000 \$15,300 \$0 \$0 \$6,653 \$1,556 \$0 \$0 \$0 \$0 \$0 \$0 \$0 \$8,000	
6010 6020 6030 6040 6050 6060 6070 6080 6090 6100 6110	Stand-By Pay Overtime Retirement Deferred Comp FICA Medicare Health Insurance Life/Dental & Long Term Disability SDI SUI Workers Comp Subtotal Personnel Expenses Operating Expenses	\$38,170 \$15,357 \$0 \$0 \$5,501 \$1,305 \$0 \$0 \$0 \$145 \$4 \$3,816	\$40,000 \$15,000 \$0 \$6,696 \$1,566 \$0 \$0 \$0 \$0 \$0 \$0 \$0 \$0 \$0 \$0 \$0 \$0	\$40,500 \$15,200 \$0 \$5,933 \$1,388 \$0 \$0 \$0 \$0 \$0 \$0 \$0 \$0 \$7,791	\$42,000 \$15,300 \$0 \$0 \$6,653 \$1,556 \$0 \$0 \$0 \$0 \$0 \$0 \$0 \$8,000	
6010 6020 6030 6040 6050 6060 6070 6080 6090 6100 6110	Stand-By Pay Overtime Retirement Deferred Comp FICA Medicare Health Insurance Life/Dental & Long Term Disability SDI SUI Workers Comp Subtotal Personnel Expenses Operating Expenses	\$38,170 \$15,357 \$0 \$0 \$5,501 \$1,305 \$0 \$0 \$0 \$145 \$4 \$3,816	\$40,000 \$15,000 \$0 \$6,696 \$1,566 \$0 \$0 \$0 \$0 \$0 \$0 \$0 \$0 \$0 \$0 \$0 \$0	\$40,500 \$15,200 \$0 \$5,933 \$1,388 \$0 \$0 \$0 \$0 \$0 \$0 \$0 \$0 \$7,791	\$42,000 \$15,300 \$0 \$0 \$6,653 \$1,556 \$0 \$0 \$0 \$0 \$0 \$0 \$0 \$8,000	
6020 6030 6040 6050 6060 6070 6080 6090 6100 6110	Overtime Retirement Deferred Comp FICA Medicare Health Insurance Life/Dental & Long Term Disability SDI SUI Workers Comp Subtotal Personnel Expenses Operating Expenses	\$15,357 \$0 \$5,501 \$1,305 \$0 \$0 \$145 \$4 \$3,816	\$15,000 \$0 \$6,696 \$1,566 \$0 \$0 \$0 \$0 \$0 \$0 \$0 \$0 \$0	\$15,200 \$0 \$5,933 \$1,388 \$0 \$0 \$0 \$0 \$0 \$0 \$0 \$0 \$0	\$15,300 \$0 \$6,653 \$1,556 \$0 \$0 \$0 \$0 \$0 \$0 \$0	
6030 6040 6050 6060 6070 6080 6090 6100 6110	Retirement Deferred Comp FICA Medicare Health Insurance Life/Dental & Long Term Disability SDI SUI Workers Comp Subtotal Personnel Expenses Operating Expenses	\$0 \$0 \$5,501 \$1,305 \$0 \$0 \$145 \$4 \$3,816	\$0 \$6,696 \$1,566 \$0 \$0 \$0 \$0 \$0 \$4,725	\$0 \$0 \$5,933 \$1,388 \$0 \$0 \$0 \$0 \$0 \$0 \$0 \$7,791	\$0 \$0 \$6,653 \$1,556 \$0 \$0 \$0 \$0 \$0 \$0 \$8,000	
6040 6050 6060 6070 6080 6090 6100 6110	Deferred Comp FICA Medicare Health Insurance Life/Dental & Long Term Disability SDI SUI Workers Comp Subtotal Personnel Expenses Operating Expenses	\$0 \$5,501 \$1,305 \$0 \$0 \$145 \$4 \$3,816	\$0 \$6,696 \$1,566 \$0 \$0 \$0 \$0 \$4,725	\$0 \$5,933 \$1,388 \$0 \$0 \$0 \$0 \$0 \$7,791	\$0 \$6,653 \$1,556 \$0 \$0 \$0 \$0 \$0 \$8,000	
6050 6060 6070 6080 6090 6100 6110	FICA Medicare Health Insurance Life/Dental & Long Term Disability SDI SUI Workers Comp Subtotal Personnel Expenses Operating Expenses	\$5,501 \$1,305 \$0 \$0 \$145 \$4 \$3,816	\$6,696 \$1,566 \$0 \$0 \$0 \$0 \$4,725	\$5,933 \$1,388 \$0 \$0 \$0 \$0 \$0 \$7,791	\$6,653 \$1,556 \$0 \$0 \$0 \$0 \$8,000	
6060 6070 6080 6090 6100 6110	Medicare Health Insurance Life/Dental & Long Term Disability SDI SUI Workers Comp Subtotal Personnel Expenses Operating Expenses	\$1,305 \$0 \$145 \$4 \$3,816	\$1,566 \$0 \$0 \$0 \$0 \$4,725	\$1,388 \$0 \$0 \$0 \$0 \$7,791	\$1,556 \$0 \$0 \$0 \$0 \$8,000	
6070 6080 6090 6100 6110	Health Insurance Life/Dental & Long Term Disability SDI SUI Workers Comp Subtotal Personnel Expenses Operating Expenses	\$0 \$0 \$145 \$4 \$3,816	\$0 \$0 \$0 \$0 \$0 \$4,725	\$0 \$0 \$0 \$0 \$7,791	\$0 \$0 \$0 \$0 \$8,000	
6090 6100 <u>6110</u>	SDI SUI Workers Comp Subtotal Personnel Expenses Operating Expenses	\$145 \$4 \$3,816	\$0 \$0 \$4,725	\$0 \$0 \$7,791	\$0 \$0 \$8,000	
6100 6110	SDI SUI Workers Comp Subtotal Personnel Expenses Operating Expenses	\$4 \$3,816	\$0 \$4,725	\$0 \$7,791	\$0 \$8,000	
6100 6110	Workers Comp Subtotal Personnel Expenses Operating Expenses	\$3,816	\$0 \$4,725	\$0 \$7,791	\$0 \$8,000	
	Subtotal Personnel Expenses Operating Expenses					
	Operating Expenses	\$110,629	\$120,987	\$110.812		
					\$123,508	2%
	Insurance					
7090		\$14,134	\$15,750	\$13,757	\$14,500	
	Vehicles R&M	\$0	\$0	\$288	\$0	
7121	Repairs & Maint	\$30.613	\$45,000	\$28,000	\$42,000	
	Operating Supplies	\$1,463	\$1,500	\$255	\$1,500	
7200	Prof Svcs Accounting/Auditing	\$0	\$0	\$0	\$0	
	Prof Svcs Legal Fees	\$0	\$0	\$0	\$0	
7220	Prof Svcs Engineering	\$0	\$0	\$0	\$0	
7230	Prof Svcs Computer	\$0	\$0	\$0	\$0	
7235	Prof Svcs Financial	\$0	\$0	\$0	\$0	
7240	Prof Svcs Other	\$0	\$0	\$0	\$0	
7300	Contractual Services	\$19,365	\$25,000	\$5,000	\$21,000	
7383	Permits/Licences/Fees	\$1,849	\$5,500	\$1,700	\$5,000	
7450	Office Supplies	\$0	\$0	\$0	\$0	
7460	Printing	\$0	\$0	\$0	\$0	
7470	Publications/Legal Notices	\$0	\$0	\$0	\$0	
7480	Postage	\$0	\$0	\$0	\$0	
7490	Memberships	\$0	\$0	\$0	\$0	
7500	Miscellaneous	\$0	\$0	\$0	\$0	
7540	Rents/Leases	\$0	\$0	\$0	\$0	
7653	Trainings/Meetings/Materials/Safety	\$1,706	\$2,000	\$2,265	\$2,000	
7660	Travel	\$0	\$0	\$0	\$0	
7731	Gasoline/Oil/Fuel	\$1,783	\$3,200	\$2,690	\$3,000	
7760	Utilities	\$59,387	\$64,000	\$50,000	\$58,000	
7800	Election Expense	\$0	\$0	\$0	\$0	
7860	Contribution to Other Agencies	\$0	\$0	\$0	\$0	
7900	GSD/Treatment	\$0	\$0	\$0	\$0	
7910	GSD/Outfall	\$0	\$0	\$0	\$0	
7920	GSD/Administrative Fee	\$0	\$0	\$0	\$0	
7930	County Administrative Fee	\$0	\$0	\$0	\$0	
	Subtotal Operating Expenses	\$130,300	\$161,950	\$103,955	\$147,000	-9%
Total O		\$240,929	\$282,937	\$214,767	\$270,508	-4%

#### FISCAL YEAR 2020-21 WASTEWATER O&M - COLLECTION SYSTEM

Code 42	Description COLLECTION SYSTEM Description	Actual	Budget			Budget to 20/21 Budget
	Dersennel Evnenses			Projected Actual	Budget	
	Personnel Expenses					
6000	Salaries	\$271,982	\$279,000	\$299,000	\$307,000	
6010	Stand-By Pay	\$0	\$0	\$0	\$0	
6020	Overtime	\$62	\$2,000	\$488	\$2,200	
6030	Retirement	\$19,585	\$16,500	\$19,000	\$17,750	
6040	Deferred Comp	\$0	\$0	\$0	\$0	
6050	FICA	\$17,579	\$17,422	\$18,568	\$19,170	
6060	Medicare	\$4,115	\$4,075	\$4,343	\$4,483	
6070	Health Insurance	\$76,153	\$75,500	\$90,000	\$92,000	
6080	Life/Dental & Long Term Disability	\$8,985	\$9,800	\$9,000	\$9,350	
6090	SDI	\$586	\$0	\$0	\$0	
6100	SUI	\$0	\$0	\$0	\$0	
6110	Workers Comp	\$7,632	\$9,450	\$15,582	\$16,000	
	Subtotal Personnel Expenses	\$406,679	\$413,747	\$455,981	\$467,954	13%
	Operating Expenses					
7090	Insurance	\$28,307	\$31,500	\$27,514	\$28,750	
7120	Vehicles R&M	\$11,213	\$25,000	\$17,500	\$23,000	
7121	Repairs & Maint	\$40,894	\$40,000	\$30,000	\$38,000	
7122	Operating Supplies	\$74	\$0	\$134	\$0	
7200	Prof Svcs Accounting/Auditing	\$0	\$0	\$0	\$0	
7210	Prof Svcs Legal Fees	\$0	\$0	\$0	\$0	
7220	Prof Svcs Engineering	\$0	\$0	\$0	\$20,000	
7230	Prof Svcs Computer	\$0	\$0	\$0	\$0	
7235	Prof Svcs Financial	\$0	\$0	\$0	\$0	
7240	Prof Svcs Other	\$0	\$0	\$0	\$0	
7300	Contractual Svcs	\$33,630	\$37,000	\$20,000	\$30,000	
7383	Permits/Licences/Fees	\$271	\$2,000	\$3,360	\$2,000	
7450	Office Supplies	\$0	\$0	\$2,000	\$1,500	
7460	Printing	\$0	\$0	\$491	\$0	
7470	Publications/Legal Notices	\$0	\$0	\$0	\$0	
7480	Postage	\$0	\$0	\$0	\$0	
7490	Memberships	\$940	\$1,400	\$800	\$1,400	
7500	Miscellaneous	\$0	\$0	\$149	\$0	
7540	Rents/Leases	\$0	\$250	\$0	\$250	
7653	Trainings/Meetings/Materials/Safety	\$7,119	\$8,000	\$11,565	\$8,000	
7660	Travel	\$2,955	\$2,000	\$1,050	\$2,000	
7731	Gasoline/Oil/Fuel	\$10,173	\$10,000	\$7,100	\$9,000	
7760	Utilities	\$7,196	\$6,500	\$7,000	\$7,200	
7800	Election Expense	\$0	\$0	\$0	\$0	
7860	Contribution to Other Agencies	\$0	\$0	\$0	\$0	
7900	GSD/Treatment	\$0	\$0	\$0	\$0	
7910	GSD/Outfall	\$0	\$0	\$0	\$0	
7920	GSD/Administrative Fee	\$0	\$0	\$0	\$0	
7930	County Administrative Fee	\$0	\$0	\$0	\$0	
	Subtotal Operating Expenses	\$142,772	\$163,650	\$128,663	\$171,100	5%
Total	Operating and Personnel Expenses	\$549,451	\$577,397	\$584,644	\$639,054	11%

#### FISCAL YEAR 2020-21 WASTEWATER O&M - ADMINISTRATION

Code	Description	2018-2019 Actual	2019-2020 Budget	2019-2020 Projected Actual	2020-2021 Budget	% Change 19/20 Budget to 20/21 Budget
45	ADMINISTRATION					
	Personnel Expenses					
6000	Salaries	\$296,449	\$308,000	\$312,000	\$320,000	
6010	Stand-By Pay	\$0	\$0	\$0	\$0	
6020	Overtime	\$0	\$0	\$0	\$0	
6030	Retirement	\$100,841	\$142,000	\$152,000	\$163,000	
6040	Deferred Comp	\$9,600	\$10,800	\$10,800	\$12,000	
6050	FICA	\$14,686	\$19,096	\$19,344	\$19,840	
6060	Medicare	\$4,186	\$4,466	\$4,524	\$4,640	
6070	Health Insurance	\$30,177	\$36,000	\$40,500	\$41,000	
6080	Life/Dental & Long Term Disability	\$8,738	\$9,600	\$8,900	\$9,000	
6090	SDI	\$330	\$0	\$0	\$0	
6100	SUI	\$839	\$1,100	\$2,950	\$3,000	
6110	Workers Comp	\$2,290	\$2,850	\$4,675	\$4,750	
	Subtotal Personnel Expenses	\$468,136	\$533,912	\$555,693	\$577,230	8%
	Operating Expenses					
7090	Insurance	\$11,842	\$9,500	\$12,739	\$13,250	
7120	Vehicles R&M	\$8	\$800	\$1,550	\$1,000	
7121	Repairs & Maint	\$0	\$700	\$98	\$700	
7122	Operating Supplies	\$0	\$0	\$0	\$0	
7200	Prof Svcs Accounting/Auditing	\$36,630	\$43,000	\$26,000	\$39,000	
7210	Prof Svcs Legal Fees	\$72,413	\$50,000	\$41,000	\$48,000	
7220	Prof Svcs Engineering	\$0	\$0	\$0	\$0	
7230	Prof Svcs Computer	\$23,172	\$30,000	\$25,500	\$30,000	
7235	Prof Svcs Financial	\$31,616	\$35,000	\$34,000	\$35,000	
7240	Prof Svcs Other	\$13,965	\$25,000	\$12,500	\$22,000	
7300	Contractual Svcs	\$2,785	\$30,000	\$14,000	\$22,000	
7383	Permits/Licences/Fees	\$2,544	\$3,000	\$3,360	\$3,500	
7450	Office Supplies	\$4,034	\$2,500	\$2,000	\$2,500	
7460	Printing	\$257	\$1,800	\$500	\$1,800	
7470	Publications/Legal Notices	\$301	\$1,500	\$1,500	\$1,500	
7480	Postage	\$376	\$1,500	\$425	\$1,500	
7490	Memberships	\$18,611	\$18,000	\$18,400	\$19,000	
7500	Miscellaneous	\$0	\$0	\$0	\$0	
7540	Rents/Leases	\$0	\$350	\$0	\$350	
7653	Trainings/Meetings/Materials/Safety	\$11,664	\$14,000	\$7,000	\$12,000	
7660	Travel	\$3,362	\$8,000	\$2,000	\$8,000	
7731	Gasoline/Oil/Fuel	\$2,068	\$2,500	\$1,700	\$2,200	
7760	Utilities	\$4,704	\$5,200	\$5,000	\$5,200	
7800	Election Expense	\$0	\$0	\$0	\$0	
7860	Contribution to Other Agencies	\$0	\$0	\$0	\$0	
7900	GSD/Treatment	\$0	\$0	\$0	\$0	
7910	GSD/Outfall	\$0	\$0	\$0	\$0	
7920	GSD/Administrative Fee	\$0	\$0	\$0	\$0	
7930	County Administrative Fee	\$0	\$0	\$0	\$0	
	Subtotal Operating Expenses	\$240,352	\$282,350	\$209,272	\$268,500	-5%
Total	Operating and Personnel Expenses	\$708,488	\$816,262	\$764,965	\$845,730	4%

#### FISCAL YEAR 2020-21 WASTEWATER O&M - TREATMENT

Code	Description	2018-2019 Actual	2019-2020 Budget	2019-2020 Projected Actual	2020-2021 Budget	% Change 19/20 Budget to 20/21 Budget
46	TREATMENT					
	Personnel Expenses					
6000	Salaries	\$0	\$0	\$0	\$0	
6010	Stand-By Pay	\$0	\$0	\$0	\$0	
6020	Overtime	\$0	\$0	\$0	\$0	
6030	Retirement	\$0	\$0	\$0	\$0	
6040	Deferred Comp	\$0	\$0	\$0	\$0	
6050	FICA	\$0	\$0	\$0	\$0	
6060	Medicare	\$0	\$0	\$0	\$0	
6070	Health Insurance	\$0	\$0	\$0	\$0	
6080	Life/Dental & Long Term Disability	\$0	\$0	\$0	\$0	
6090	SDI	\$0	\$0	\$0	\$0	
6100	SUI	\$0	\$0	\$0	\$0	
6110	Workers Comp	\$0	\$0	\$0	\$0	
	Subtotal Personnel Expenses	\$0	\$0	\$0	\$0	0%
	Operating Expenses					
7090	Insurance	\$0	\$0	\$0	\$0	
7120	Vehicles R&M	\$0 \$0	\$0 \$0	\$0 \$0	\$0 \$0	
7121	Repairs & Maint	\$0 \$0	\$0 \$0	\$0 \$0	\$0 \$0	
7122	Operating Supplies	\$0	\$0 \$0	\$0 \$0	\$0	
7200	Prof Svcs Accounting/Auditing	\$0 \$0	\$0 \$0	\$0 \$0	\$0	
7210	Prof Svcs Legal Fees	\$0	\$0 \$0	\$0 \$0	\$0	
7220	Prof Svcs Engineering	\$0	\$0 \$0	\$0 \$0	\$0 \$0	
7230	Prof Svcs Computer	\$0	\$0	\$0 \$0	\$0	
7235	Prof Svcs Financial	\$0	\$0	\$0 \$0	\$0	
7240	Prof Svcs Other	\$0	\$0	\$0 \$0	\$0	
7300	Contractual Svcs	\$0 \$0	\$0	\$0	\$0	
7383	Permits/Licences/Fees	\$0	\$0	\$0	\$0	
7450	Office Supplies	\$0	\$0	\$0	\$0	
7460	Printing	\$0	\$0	\$0	\$0	
7470	Publications/Legal Notices	\$0	\$0	\$0	\$0	
7480	Postage	\$0	\$0	\$0	\$0	
7490	Memberships	\$0	\$0	\$0	\$0	
7500	Miscellaneous	\$0	\$0	\$0	\$0	
7540	Rents/Leases	\$0	\$0	\$0	\$0	
7653	Trainings/Meetings/Materials/Safety	\$0	\$0	\$0	\$0	
7660	Travel	\$0	\$0	\$0	\$0	
7731	Gasoline/Oil/Fuel	\$0	\$0	\$0	\$0	
7760	Utilities	\$0	\$0	\$0	\$0	
7800	Election Expense	\$0	\$0	\$0	\$0	
7860	Contribution to Other Agencies	\$0	\$0	\$0	\$0	
7900	GSD/Treatment	\$2,047,469	\$2,300,000	\$2,220,000	\$2,360,000	
7910	GSD/Outfall	\$0	\$0	\$0	\$0	
7920	GSD/Administrative Fee	\$122,848	\$138,000	\$132,000	\$141,600	
7930	County Administrative Fee	\$0	\$0	\$0	\$0	
	Subtotal Operating Expenses	\$2,170,317	\$2,438,000	\$2,352,000	\$2,501,600	3%
Tatal	Operating and Devocaned Evenes	¢0 470 047	¢0 400 000	¢0.050.000	¢0 504 000	<b>6</b> 07
i otai (	Operating and Personnel Expenses	\$2,170,317	\$2,438,000	\$2,352,000	\$2,501,600	3%